

CENTER FOR IMPROVING

CO APCD: Identifying ways to improve health in Colorado

Culture of Data Conference, 6.23.17 Cari Frank, MBA, Dir. of Communication & Marketing

Higher Quality. Lower Cost. A Healthier Colorado.

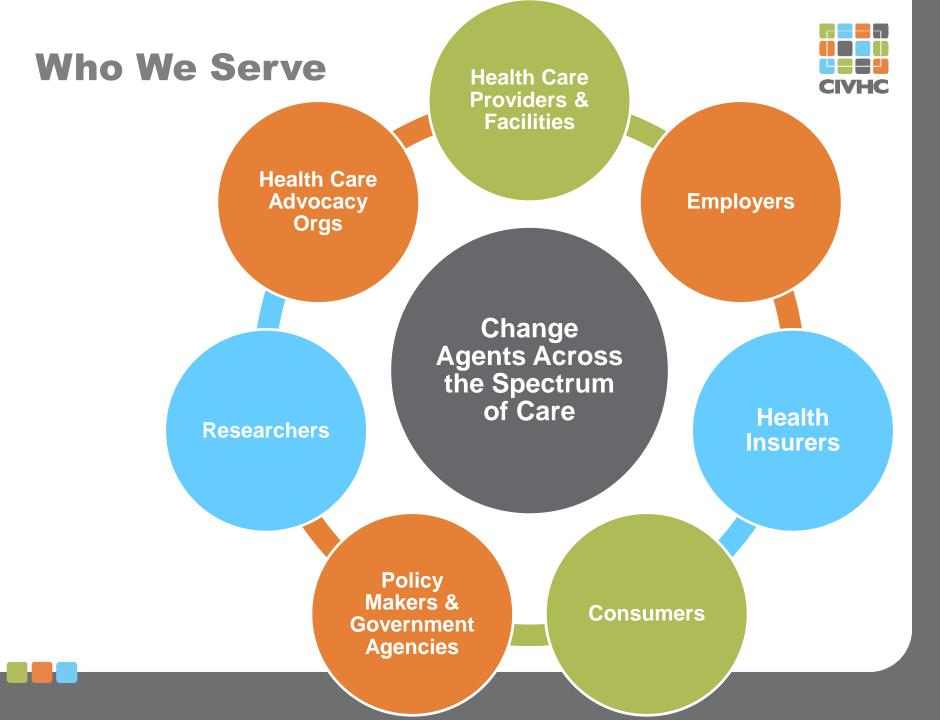
Who We Are



Non-profit, objective organization

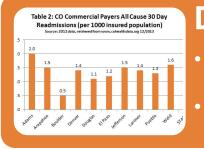


We strive to empower individuals, communities and organizations through collaborative support services and health care information to advance the Triple Aim.



Focus Areas





Data Transparency

We administer the Colorado All Payer Claims Database, the state's most comprehensive claims dataset.
We provide public and custom data access to advance the Triple Aim.



Improving How Care is Paid For

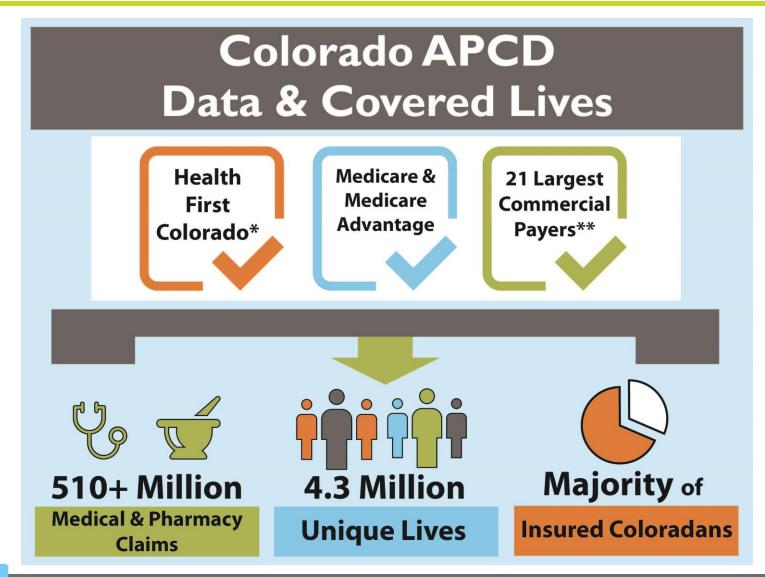
• We support new ways to pay for care that lower costs and improve outcomes for patients.

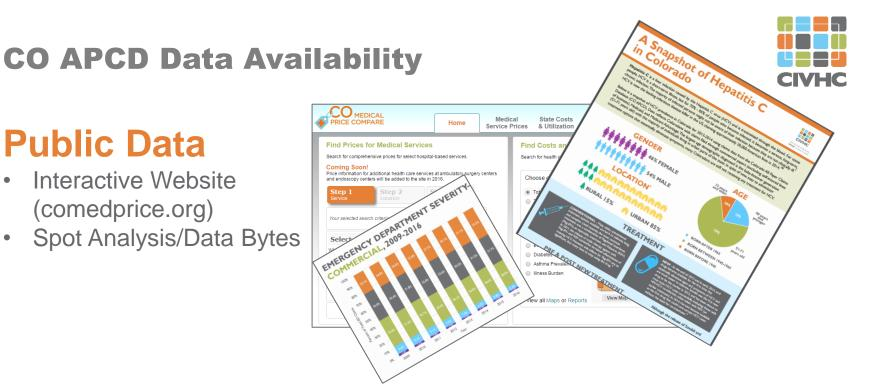


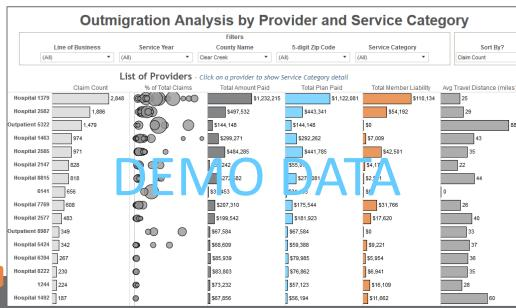
Improving Care Delivery

- We manage Healthy Transitions Colorado, a collaborative aimed at improving transitions of care for patients
- We work with organizations to expand Palliative Care services









•

Non-Public Data

- **Standard Reports**
- **Custom Reports**
- Data Sets

Public Website: Helping Consumers Shop for Care



	riteria Replacement; Denver (80246) Replacement	Little t Variati Qua	on in				Search Aga
	nt Joseph Hospital and Good Sama dditional bills for the provider and othe Results	ce are lower in view non-Kaise		ue to a high percenta \$12k Differ in Pric	ence		
Display Fac	ilities ▼ within 10 miles ▼ ▼ entries	Hospital	Quality	Patient Perspe	ctive		Search b
Type ≎	Provider		\$	Distance 🕖		Estimated Price	() \$
Facility	Rose Medical Center			2 mi.		\$30,097	
Facility	Porter Adventist Hospital			3 mi.		\$34,793	1
Facility	Exempla Saint Joseph Hospital			3 mi.		\$21,203	
Facility	Presbyterian/St. Luke's Medical Co	enter		3 mi.		**	
Facility	Swedish Medical Center			4 mi.		\$26,713	

Next Website Update – Patient Cost, Quality

My Selections

Change

- Service: Knee Arthroscopy •
- Location: Within 10 miles of 80129 .
- Health Insurance: Aetna ٠
- Copay: \$50 Coinsurance: 20% Deductible: \$500 •

ne	Distance	P	rice	Quality		
		Total Price (median plan/ patient paid <u>amt</u>)	My Price (after copay/ deductible)	Patient Experience	Po A Con	
	15 m	\$15,000	\$500	Bottor	Avera	



CENTER FOR IMPROVING VALUE IN HEALTH CARE



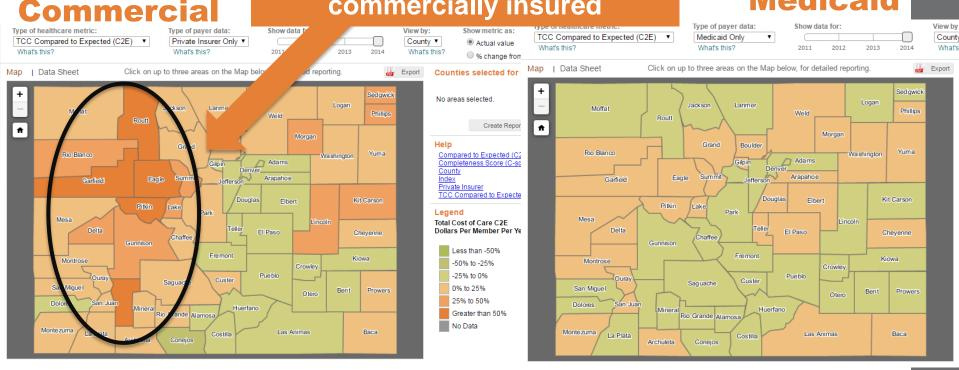
Facility Name	Distance	Total Price (median plan/ patient paid <u>amt</u>)	My Price (after copay/ deductible)	Patient Experience	Potentially Avoidable Complications
Littleton Adventist	1.5 m	\$15,000	\$500	Better 🔺	Average 😑
SkyRidge Medical Center	2.5 m	\$17,000	\$600	Average 😑	Below Average 🔺
SCL South Campus	2.8 m	\$22,000	\$1500	Worse 🔻	Above Average 🔻
Aberdeen Ambulatory Surgery Center	10 m	\$11,000	\$500	Average 😑	Average 😑

Public Website: Identifying Variation in Total Cost of Care



Medicaid

Costs for people to receive care on the Western Slope are 50+% higher than expected for commercially insured



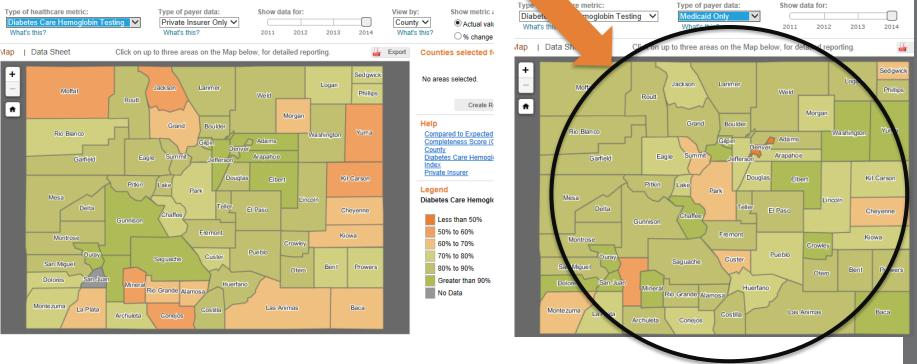
Public Website: Variation in Treatment for Diabetes

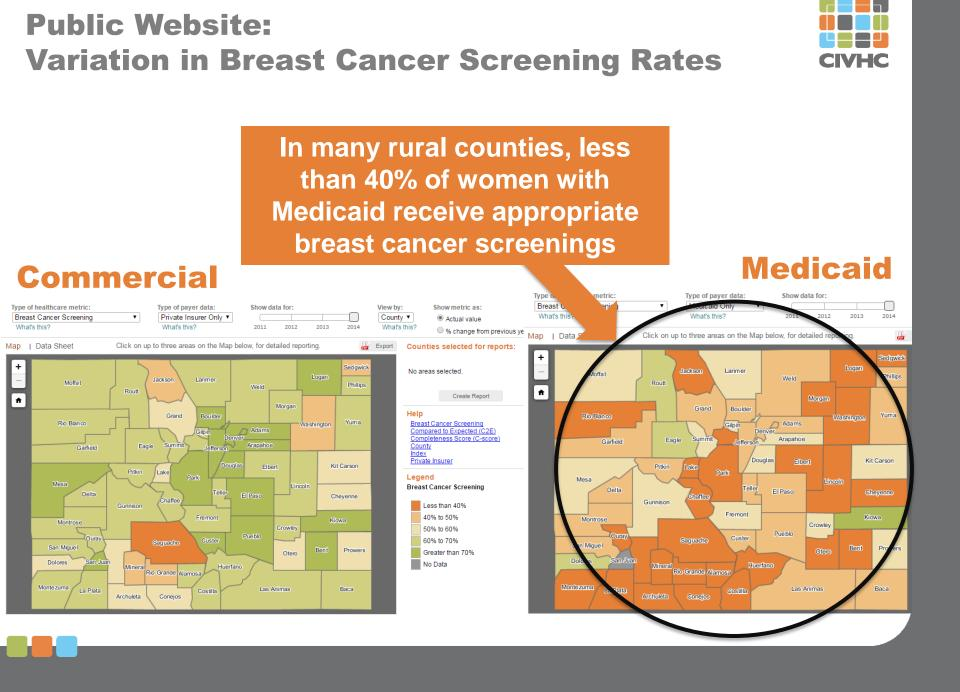


Medicaid

In most counties, a higher % of Medicaid members receive appropriate Hemoglobin testing for Diabetes than commercially insured

Commercial





Next Website Updates: Planned Public Health Data

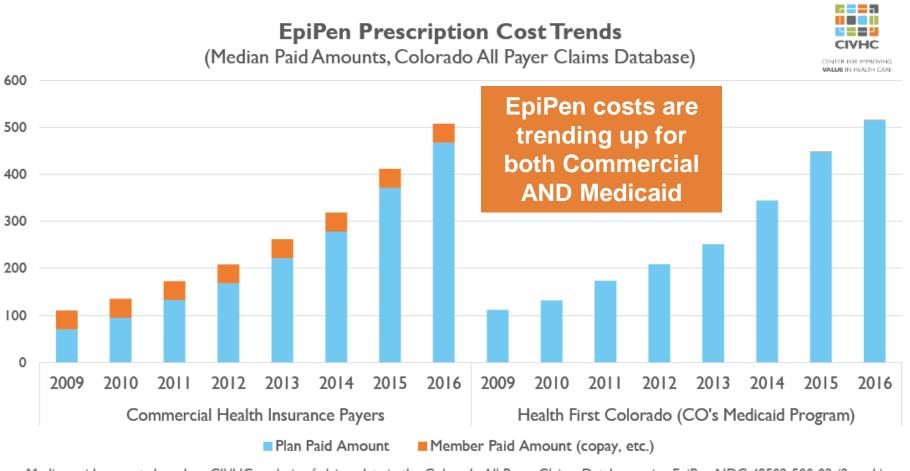


	Timing	Phase I Fall 2017	Phase II - Winter 2017/Spring 2018
- .		2012-2015 trend data for Medicare FFS,	
Торіс	Payers/ Years/	Medicaid, Commercial payers; county level,	
	Demographics	HSR; urban vs. rural breakouts; demographic	
		breakouts (M/F, age)	TBD
		Breast Cancer	Generalized Anxiety Disorder
		Colorectal Cancer	Teen Pregnancy Rates
		Cervical Cancer	Asthma hospitalizations
		Lung Cancer	
Chronic Conditions	Measures	Asthma	
Chronic Conditions		COPD	
		Diabetes Type 2 (with/without	
		complications)	
		Hypertension (with/without complications)	
		Depression	
	Preventive Measures	Breast Cancer Screening	Children Developmental Screening
		Cervical Cancer Screening	Depression screening
		Colorectal Cancer Screening	Maternal depression screening
	Appropriate-	Asthma Appropriate Treatment	Diabetes Care Eye Exam
		Diabetes Care Hemoglobin Testing	Ischemic Vascular Disease Lipid Panel
Quality/Prevention	measures	Hospital 30-Day Readmissions	
	Patient safety		C-section rates
	Measures		Imaging for low back pain
	Access Measures		Child and Adolescent access to primary care
			Adult access to preventive/ambulatory care



Data Bytes: EpiPen Drug Cost Trends





Median paid amounts based on CIVHC analysis of claims data in the Colorado All Payer Claims Database using EpiPen NDC 49502-500-02 (2-pack).



Spot Analysis: Non-Emergent ED Usage



Top 10 Reasons (not ordered by frequency) Colorado Patients Seek Immediate Care Across Settings (2014, Commercial Payers, CO APCD)

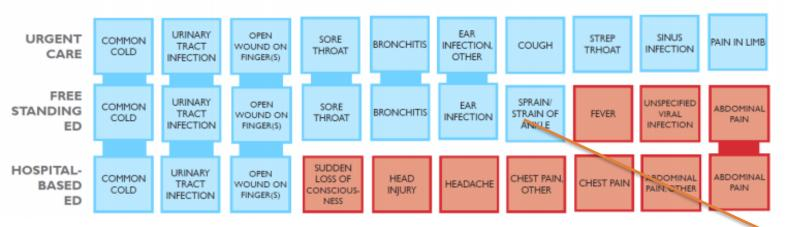
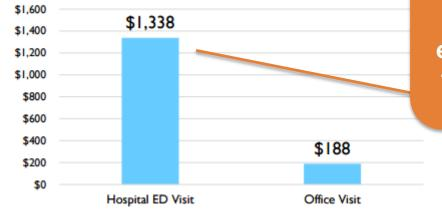


Figure I. Average Cost for Hospital vs. Outpatient Visit for Similar Conditions



7/10 Free-Standing ED & 3/10 ED visits aren't emergencies, and they cost \$1000+ extra

\$800 Million in annual potential savings if people more appropriately used EDs

2014 Commercial Payer Claims Analysis, Colorado All Payer Claims Database

Supporting the CO State Innovation Model: Physician Group Quality Measures



Hypertension

Percentage of Adults with High Blood Pressure Who Filled a 90-day Medication Prescription in 2015

Diabetes

Adults with Diabetes, Aged 18-75, Who Received Glycohemoglobin Testing in 2015

Breast Cancer

Percentage of Women Aged 50 to 75 Years Receiving Screening Mammogram During the Period, 2014-2015

SIM Practices	46.8%
Statewide	37.4%

SIM Practices	72.3%
Statewide	67.8%

SIM Practices	59.0%
Statewide	59.4%

Asthma

Use of Appropriate Asthma Medications (One or More Prescription Medications Filled)

	All Ages	5-11 years	12-18 years	19-50 years	51-64 years
SIM Practices	44.2%	49.6%	41.6%	41.5%	43.1%
Statewide	44.8%	48.3%	42.6%	42.4%	45.6%



Non-Profit Change Agent CHRONIC CARE COLLABORATIVE COLORADO

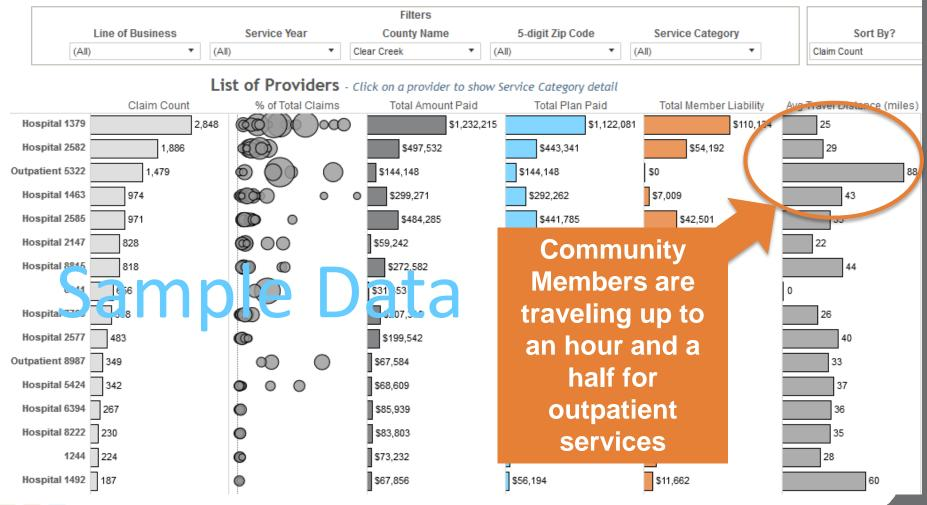


Patient portion for this chronic condition medication has increased significantly over time which could negatively impact access and usage and outcomes

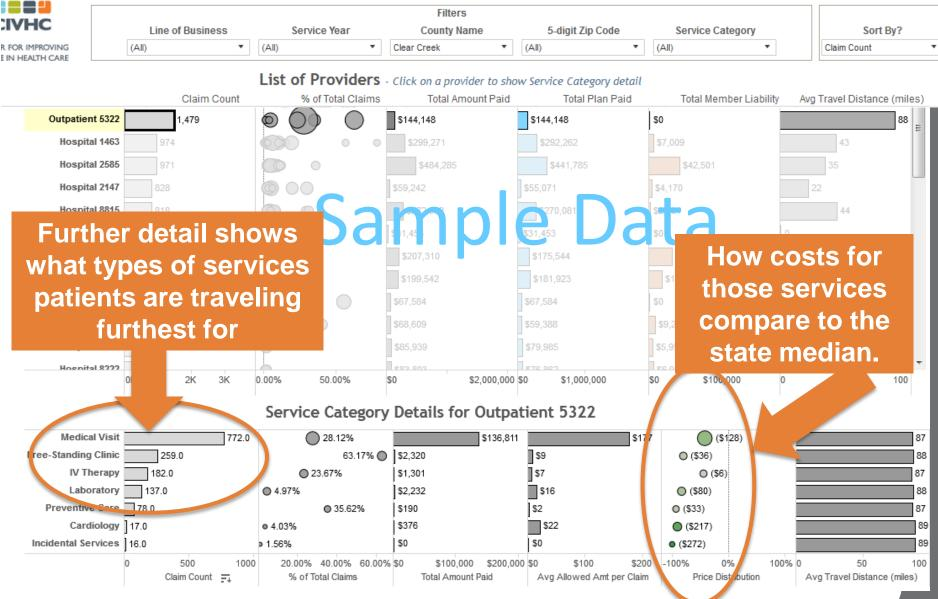




Outmigration Analysis by Provider and Service Category



Outmigration Analysis by Provider and Service Category



Scholarship Funding

- \$500,000 in total funds available annually
- Non-profits/Researchers w less than \$5M in annual revenue, and state agencies

Scholarship Recipients for 2016* (\$

University of Colorado Department of Health Care Policy and Financing Colorado Department of Public Health and the Environment Colorado Commission for Affordable Health Care Children's Hospital Northwest Colorado Community Health Partnership Colorado Office of Behavioral Health

Pueblo Triple Aim Aurora Research Institute Coalition for Sepsis Survival Project Angel Heart Senator Kefalas Liver Health Connection Mesa County

*22 total data requestors received scholarship funding in 2016. Some entities received multiple awards.



Contact Information



 Cari Frank, MBA, Director of Communications & Marketing

cfrank@civhc.org

Stay Connected!

- Join our email list (from the <u>www.comedprice.org</u> or <u>www.civhc.org</u> home page)
- Follow CIVHC on social media:
 - CIVHC_News
 - Facebook.com/CIVHC
 - in LinkedIn (linkedin.com/company/2096991)